



District 9930 NEW ZEALAND

CONTENTS

INTRODUCTION

District Grant requirements Eligible activities for a District Grant Club qualification

1 MAKE AN IMPACT WITH YOUR PROJECT

Making an impact
Start with the community
Engage your club
Partner to make an impact

2 PLAN YOUR PROJECT

Develop a project plan
Make it sustainable
Create a timeline
Create a realistic budget
Maintain proper stewardship of funds

3 APPLY FOR A DISTRICT GRANT

It's about the money District Grant timeline Start Here

4 RESOURCES

Blue is beautiful
The District 9930 website is essential
People you should know
Forms and other documents
Other resources



This guide is an interactive document. Throughout the guide you will see words in **BLUE**. If you are reading this guide on a computer or tablet, clicking or tapping on the "**blue words**" will open a website link or download a file. If you are reading a hard-copy of this guide, **Section 4: RESOURCES** will provide additional information on how to access the links and documents referred to in this guide.

INTRODUCTION

financial support to serve our local communities and our global community. This guide will help your club to plan and deliver a meaningful project, funded by a District Grant, that embodies Rotary's motto of "Service Above Self"

Funding for District Grants comes from contributions to The Rotary Foundation by Rotary clubs and individual Rotarians in our district. Receiving a District Grant gives your Rotary club both the opportunity, and the responsibility, to carry out the mission of The Rotary Foundation of "Doing Good in the World".

We are Rotarians. We are The Rotary Foundation!



DISTRICT GRANT REQUIREMENTS

Rotary club members must be actively involved in the planning and management of all District Grants, and all projects must comply with the Terms and Conditions for Rotary Foundation District Grants and Global Grants.

YOUR DISTRICT GRANT PROJECT:	
 Must support the mission of The Rotary Foundation which is to enable Rotarians to advance world understanding, goodwill, and peace Must have active involvement of Rotarians Can have an immediate/short term impact (does not require long term, sustainability as required of a Global Grant). 	Both clubs and the district can use District Grant funds. This guide refers only to Rotary clubs.
Can support scholars locally or internationally.	. 1 .
Can support Vocational Training Teams or Group Study Exchange type visits or exchanges	
	If you are on a
YOU MUST:	computer or tablet, any text appearing in BLUE
Apply for a grant using the District 9930 "District Grant Application" Qualify your club for District Grants every year. Sign the club Memorandum of Understanding (MOU)	will be linked to a corresponding file. Just click on the blue words to open that link.
☐ Be paid-up for both District and Rotary International dues.	
Be up-to-date with reporting requirements for any previous District Grant. (You can have a previous grant still active, but reporting must be current.)	
Have entered your club's Rotary Foundation giving goals in "Rotary Club Central" by 31st August.	
Have a club president appointed for each year that the project is ongoing.	
Contribute funds into the project of at least an equal amount to that being requested from the District Grant fund. (Must be cash, not in-	

ELIGIBLE ACTIVITIES FOR A DISTRICT GRANT

District Grants support both local and international projects within a range of parameters. These include, but are not restricted to, the six *Areas of Focus* established by The Rotary Foundation. District Grant funds can be used for club projects including:

- **Humanitarian Projects** that lead to community development, peace and conflict resolution, and education (especially literacy)
- Construction Projects such as, renovation, repairs and upgrade of infrastructure and buildings (but not new construction or buildings where people live or work, or where people engage in any gainful activity e.g. schools, hospitals, homes)
- Water and Sanitation related projects
- Disaster Recovery Efforts
- **Health Projects** such as disease prevention, medical supplies, or immunisation projects (other than polio which is funded separately by The Rotary Foundation).
- **Travel** for Project Planning (including planning for a Global Grant)

The district has great latitude in the eligible use of District Grant funds. If you have a question about a project you'd like to propose, consult the District Grants Chair.



A proposal may include up to 3% for administrative expenses (e.g. printing, postage etc

SOMETHING TO THINK ABOUT

The Rotary Foundation's **GLOBAL GRANTS** programme is a vehicle for your club to think big. Planning your District Grant project can expand your vision to undertake a project well beyond the scope and financial limits of the District Grant. Global Grants have a minimum funding base of US\$30,000. That's just the starting point!

Got your attention? Check out "A Guide to Global Grants".

CLUB QUALIFICATION

In Rotary, we want every grant to demonstrate that we're ethical, responsible leaders who make every donation count. Through our qualification process, your club agrees to follow financial and grant management practices that contribute to Rotary's reputation, and to your club's reputation as a community leader.

Qualifying your club for District Grants takes three steps:

Attend a grant management seminar

1

Rotarians who are involved in a District Grant project must participate in a Grant Management Seminar sponsored by the district. The dates of the annual seminar can be found in **District Grant Timeline** or downloaded from the district website.

If the members involved in the project cannot attend, your club can send it president or another member. A minimum of one representative from your club must attend the grant management seminar for you club to qualify for a District Grant.



A club must be qualified before applying for a District Grant.



Complete these steps <u>annually</u> to stay qualifies

Complete the Memorandum of Understanding

2

The Memorandum of Understanding (MOU) is an agreement between your club and the district that outlines The Rotary Foundation's minimum requirements for managing grants. Your club president and president-elect must review and sign the MOU, and return it to the District Grants Chair.

Agree to additional requirements of the district

3

District 9930 requires the following for District Grant applicants. Clubs must:

- Have entered their Rotary Foundation giving goals in the Rotary Club Central area of the Rotary International website
- Be paid up-to-date with their District and Rotary International dues
- Be fully up-to-date with all reporting on any previous grants
- Have a club president appointed for each Rotary year in which the project will be on-going

MAKE AN IMPACT WITH YOUR PROJECT

"Getting something done is an accomplishment."
Getting something done right is an achievement."

MAKING AN IMPACT

The world, and your local community, have no shortage of problems and needs. And there is no shortage of opportunities to improve or enhance the quality of life in your community, or in another local or international community that you want to support.

Good project ideas can come from a variety of sources. They can come from someone in your club, from an inspirational guest speaker, from a leader in your community, from an appeal from another organisation or another Rotary club, from a District 9930 or Rotary International initiative, and other places. But good ideas don't always turn into a good project.

In receiving a District Grant, you are entrusted with funds from The Rotary Foundation to carry out its mission of "Doing good in the world". Your goal should be to turn a good idea into a good project what will make an impact.

Here's how to make this happen.

START WITH THE COMMUNITY

What is a community? As simple as this question may sound, it is one of the most important questions you should ask when selecting a project for a District Grant. A "community" can be:

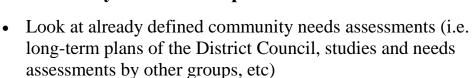
- Your nation, city, suburb, or village
- A cultural, ethnic, or economic group (e.g. marae, immigrant group, homeless individuals, etc)
- An organisation (e.g a school, sports club, health organisation, etc)
- A group with a common interest (i.e. preserving the environment, restoring an historical site, etc)
- A group with a common cause (e.g. addressing domestic violence, literacy)
- and more. Think about who is going to be served by your project. Define the community.

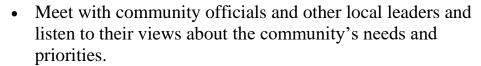
For your project to have an impact, it should be more than just the idea, or passion, of a one person. Individuals are often the source of good project ideas, but it is essential that your project idea is in sync with the needs and priorities of the community it will serve, and that it has their buy-in.

Why is starting with the community important?

- As Rotarians we have a responsibility to focus our service on the needs and priorities of others, and the only way to do this is to engage the community and find out what those needs and priorities are.
- It is the best way to ensure the project will be embraced by the community and receive its continued support.
- It generates wider support for your project -volunteer, physical, and financial.
- It can attract partners to your project, including in-kind and financial
- It can avoid conflict or resistance to your project.
- It can make the difference between an "OK" project and a "Great" project.

How do you determine if your project is in sync with the community's needs and priorities?





• Hold a project assessment meeting within you club to discuss ways to acquire outside input on the community's needs and priorities.



Did you know that you can use District Grant funds to do community assessment and research for a Global Grant?



TIP: CHECK THIS OUT

COMMUNITY ASSESMENT TOOLS"A resource for Rotary projects"

Rotary's "Community Assessment Tools" is an excellent help for matching your project to the needs and priorities of the community you want to serve.

Don't be concerned about implementing the wide range of ideas and suggestions offered in these tools. Just let them stimulate your thinking. Further... the community assessment tools are useful for assessing virtually every service project your club may choose to undertake.

ENGAGE YOUR CLUB

District Grants aren't about money. The money is only a tool of your project. A District Grant is about people... the people you serve AND the people who carry out the project. The more you engage the members of your club, the greater the impact of your project. This is why:

- More involved Rotarians generate more resources and ideas.
- Club involvement in a project strengthens and energises the entire club.
- Involved Rotarians become future club leaders.
- Many hands make light work... and they often bring their friends along!

Good projects always depend on a Project Leader. But clubs should not place the success of a District Grant project on the shoulders of one person, And, the most enthusiastic leader shouldn't deprive other club members of the benefits and rewards of being involved in the project.

PARTNER TO MAXIMISE YOUR IMPACT

District Grants often involve a partner, often many partners. Partners play a key role in providing both expertise and resources which are not available within the club. A partner can be:

- Another Rotary club.
- Another organisation
- A business or corporate sponsor
- An international partner

Not only does a partner relationship facilitate the implementation of your project it also:

- Raises the profile of your club in the community.
- Creates relationships for future projects and efforts of your club.
- Opens the door to the possibility of funding for other projects, including grants from other sources.
- Establishes your club as a responsible steward and grant manager



When two clubs partner on a District Grant they can apply for double the amount of funding.

And when three or more clubs partner on a project – you got it... 3x, 4x, etc.

PLAN YOUR PROJECT

"If you don't know where you are going, you'll end up someplace else."

- Yogi Berra

DEVELOP A PROJECT PLAN

A District Grant project doesn't require the kind of detailed planning of a Global Grant project. But you still need to have a project plan – even if you are applying for funds which will be passed on to another club or organisation to carry out the project.

Whether your club manages the entire project, or shares it with a partner, your project plan should clearly address the following:

- The impact you wish to have on the community or individuals benefiting from the project
- The goals and desired outcome of the project
- The actions and steps required to implement the project
- How these actions and steps will be assigned to insure everything is covered
- Alternative approaches or activities in the event your original approach cannot be implemented.

You may not receive the total amount you request in your District Grant application.

What could you do if you only received 70 or 80% of the amount proposed?

MAKE IT SUSTAINABLE (where applicable)

District Grant projects don't have to be sustainable. Some projects involve a one-off event or activity. But whatever your project involves, be sure to ask the question "Does the project involve an activity or an outcome that is going to carry on after the grant phase has been completed"? For example:

- Will the project outcome require ongoing maintenance by someone?
- Will the project be handed over to other people to deliver?
- Would it be desirable for the project to carry on for another year, or two, or five?
- Are there other follow-on aspects that are related to your project? How will these be addressed? (for example: We propose erecting a water tank for a village that also needs help getting the water to the school. Or, we want to purchase equipment for a health centre that also needs support to train staff to use the equipment)

Projects that make an impact are projects that pay attention to sustainability. A project that provides new bikes for a school isn't maximised if the bikes are sitting broken and rusting a year later. A memorial project in a park that is soon hidden by overgrown bush would be a sad memorial. When you plan your project, please give some thought as to what's going to happen when you have spent the District Grant funds, and the grants committee has closed your project file.

CREATE A TIMELINE

A timeline helps make sure that everything is done in a timely manner and that no tasks are forgotten.

District Grant projects are intended to meet an immediate need and to be completed within one year (although they can be extended for two years if needed). Think about how much time is needed for each step of your project. Include such events and tasks such as:

- Community assessment and consultation
- Resource consents and other approvals
- Meetings and consultation with cooperating organisations
- Additional fundraising activities, getting business sponsors, organising in-kind support
- Procurement, contracting, and other external services

District Grant recipients must report the status of their project every six months. A project timeline will help you stay focused and complete your project on time.

CREATE A REALISTIC BUDGET

Because District Grant awards are relatively small, the budget requirements are fairly simple. That said, there will be situations where a District Grant involves multiple partners and may be a part of a much larger project. But whatever the size of the project, there must be a budget and it must be realistic.

Here are some simple tips for a creating a "realistic" budget.

- Don't guess. Don't over-estimate or under-estimate. Get quotes or cost-out actual elements of the project.
- Don't apply for a District Grant amount with the idea the award will determine what your project can buy.
- Itemise. A single line-item on your grant application may represent multiple itemised items in your working plans
- If you are depending on outside funds, corporate/business sponsorships, and/or in-kind contributions, make an effort to lock these in before submitting your grant application, or be confident that you can count on their support.



Every dollar awarded by a District Grant must be matched by a dollar raised by the club. This must be a "real" dollar. In-kind contributions of time or materials, or the value of volunteer time, do not qualify as a match.

MAINTAIN PROPER STEWARDSHIP OF FUNDS

The Rotary Foundation has an obligation to the many clubs and individuals who have contributed to the Foundation that all funds are responsibly managed. When the Foundation passes these funds into the hands of District 9930, and then on to your club in the form of a District Grant, that stewardship responsibility is also passed on.

As a District Grant recipient, it is your responsibility to maintain clear and accurate records. This includes:

- Maintaining separate accounts for District Grant funds and not intermingling them with club funds.
- Keeping receipts and other records for all expenditures.
- Monitoring the expenditure of funds which are passed on to other organisations.

Keep good records. At least one District Grant will be audited each year.

APPLY FOR A DISTRICT GRANT

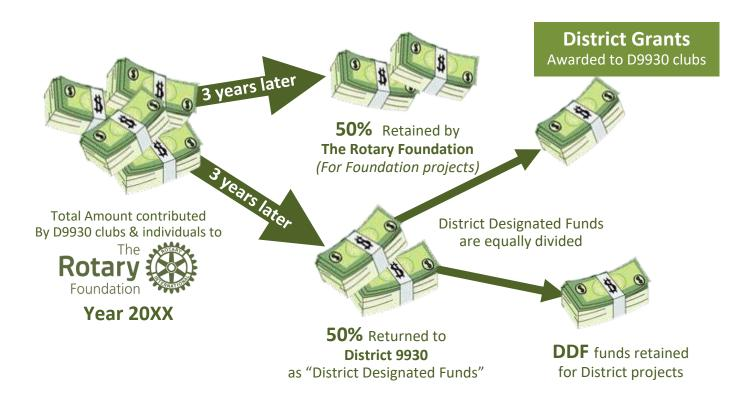
"The best way to get something done is TO BEGIN!"

IT'S ABOUT THE MONEY

How much can I apply for? The parameters for District Grants awards are set each year by the District Foundation Committee and noted in the annual **District Grant Guidelines**. Typically, they range from a minimum of \$500 to a maximum of \$5,000. In cases where a single application is submitted by two or more clubs the maximum amount is multiplied by the number of clubs participating.

A club can receive only one District Grant each year. However, a club may apply for a new grant even if they have not completed a previous District Grant project, as long as they are current in their reporting for the previous grant.

Where does the District Grant money come from? It comes from The Rotary Foundation. And, the amount available for District Grant awards is directly related to the amount contributed to the Foundation by District 9930 clubs and individuals, as show below. The amount available for a specific year can be found in the District Grant Guidelines.



Why does it take 3 years for District 9930 contributions to be returned to the district use? It's because The Rotary Foundation invests the club and individual contributions for three years and uses the earnings from this investment to cover administrative costs. Very responsible management by our Foundation ... wouldn't you agree?

GRANT TIMELINE

IMPORTANT !!! District Grant funding is based on the Rotary Year which begins on 1 July. **BUT....** you need to start planning your District Grant project 4-6 months in advance of the new Rotary Year. For example, if your club President Elect wants to have a District Grant project in her/his year, planning must start 4-6 months before they take office.

Each year the district Rotary Foundation Committee establishes a **District Grant Timelines** which sets out the dates for each step in the grant process. The following is the basic District 9930 timetable.

November (and March)

PETS 1 November / South Pacific PETS March

President Elect Training (PETS) begins.
President Elect works with current club
President and the current, and incoming, Rotary
Foundation Chair to identify possible projects.
Project planning begins.

May

First week of May

Grants Management Seminar at District Assembly. Club member(s) are qualified to apply for District Grant.

Grant applications may be submitted now.

Start of the new Rotary Year - JULY 1

August

Usually 31 August

Grant applications close.

District Grants committee reviews applications as they are received.

September

Last week of September

District Grants committee submits recommendations to District Foundation committee and to District Governor for approval.

October

District Foundation Chair submits spending plan to The Rotary Foundation for approval.

NOVEMBER

First payment of 50% made to successful clubs.

FINALLY Apply for your District Grant!

Download your District Grant Application and be sure to submit it before the **31 August** deadline. This application is in MS Word format.

NOTE: If you are unable to use MS Word, a PDF version of the application is available which is also interactive, although less flexible than the MS Word version: District Grant Application – PDF version

RESOURCES

CONTACTS
FORMS
DOCUMENTS
OTHER RESOUCES

"Turning to your resources is what you do when you don't know what you're doing"

BLUE IS BEAUTIFUL

This **Guide to District Grants** is intended to be used in digital format in contrast to hard-copy form. There is a very good reason for that. Throughout the guide you will have noticed that important forms and resource materials appear in **BLUE**. These blue words are linked to the actual form, download, or resource. All you need to do is click on the words and the resource will appear or the respective document will download.

If you are reading a printed version of this guide you will need to open this guide in the District 9930 website to access the specific forms and documents that the forms. resources, and contact details that appear in this guide.

THE DISTRICT 9930 WEBSITE IS ESSENTIAL

All of the forms and documents you will need to apply for a District Grant are on the **District 9930 website**. The direct address of the website is www.rotary9930.org

On the home page of the website you will see a Main Menu. Click on "Programmes" and select "**The Rotary Foundation**". That will open a sub-menu where you can click on "**Grants** – **District & Global**". Virtually everything you need to know about District Grants will appear in this area.

Important note about downloads: The way downloads appear on your computer or tablet will depend on your internet browser (i.e. Chrome, Safari, Edge, Bing, Explorer, Firefox, etc.) A box may appear at the top or bottom of the page, or you may see a prompt on the screen. You need to be aware of how your computer / tablet handles downloads and links.

FORMS AND DOCUMENTS

Although all the forms and documents mentioned in this guide can be located in the "District Grants – Forms and Documents" area of the D9930 website, here is a handy list.

- **District Grant Application** Use this form to apply for a District Grant. The form is in MS Word format so that you can enter your information directly into the form. Alternatively, if you are unable to use the MS Word version of this form you can use the PDF version (which can be edited and saved but is less flexible than the MS Word version)
- **District Grant Guidelines** Specific guidelines and funding information applicable to the current grant year,
- District Grant Timelines Detailed key dates applicable to the current year

- Past District Grants In the "Forms & Downloads" page of the D9930 website you will find a list of past District Grants, by year, along with a brief description of each grant and the funding received.
- **Memorandum of understanding** (MOU) is an agreement that outlines The Rotary Foundation's minimum requirements for managing grants. Your club must review and sign the MOU to receive a District Grant.
- MOU Worksheet This worksheet will help you understand what your club is committing to when it signs the Memorandum of Understanding.

PEOPLE YOU SHOULD KNOW

The District Rotary Foundation Committee is your primary contact for all matters related to your District Grant. Current committee members and their contact details are found on the **District Grants** page of the district website.

The key committee members related to District Grants are:

- Grants Chair: Your main contact on all District Grant matters.
- Committee Chair: Oversees all areas of the committee

And here is where you'll find contact details for other people in the district.

- **District Chairs and Champions:** The District Governor, DG-Elect, and many other district leaders.
- Find a Rotarian: You can even contact any D9930 Rotarian

OTHER RESOURCES

Rotary International Website The RI website contains extensive information which directly relates to District Grants as well as the work of The Rotary Foundation.

- A Guide to Global Grants: An excellent guide for clubs who want Rotary Foundation funding for bigger projects.
- Community Assessment Tools: A comprehensive guide for insuring your project matches the needs and priorities of the community you wish to serve.
- Rotary Club Central: Clubs applying for a District grant must have entered their Foundation giving goals. (You must log-in to the RI website to access this area)
- The Rotary Foundation: Everything you want to know about the Rotary Foundation can be found here.
- Terms and Conditions for Rotary Foundation District Grants and Global Grants. These are the rules with which both the District and clubs must comply when receiving funds from the Foundation